

OPERATIONAL RISK

Andrea Giacchero - Head of Operational Risk Jacopo Moretti - Operational Risk Analyst

Tor Vergata, 26th October 2017

Risk Management - Servizio Rischi Operativi

Outline

- What is operational risk?
- Real-world examples of major risk events
- 3 Operational Risk Management Framework in CDP
- A practical application of operational risk assessment





What is operational risk?



It ain't what you don't know that gets you into trouble. It's what you know for sure that just ain't so


Mark Twain

Introduction

Banks face a number of challenges which may lead to operational risk exposures

- Complex geographical and organisational structures
- Greater reliance on technology
- Growth of E-commerce
- Mergers and Acquisition
- Increased regulation
- Growing trend towards outsourcing
- Terrorism (domestic and international)





What is Operational Risk?

Basel Committee's definition for the banking industry



The risk of loss resulting from:

- inadequate or failed internal processes
- people
- ICT systems
- external events

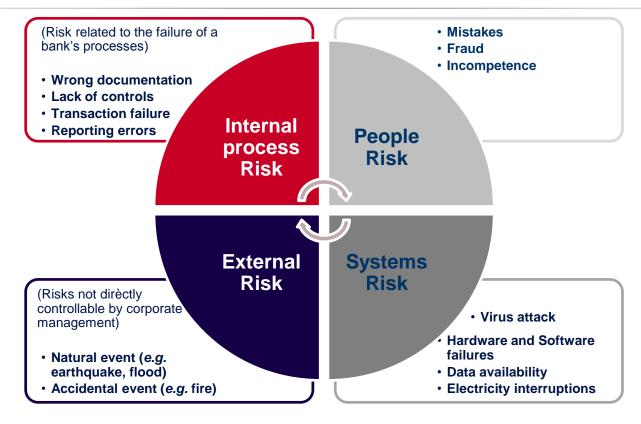
Operational risk includes losses resulting from internal or external fraud, human error, employment relationships and workplace safety, business disruption, system unavailability, breach of contract, process management, damage to company assets and natural disasters.

Operational risk includes **legal risk** but not **strategic** or **reputational risk**.



Risk Factor

Causes





Failure to manage operational risk can result in losses in a number of ways



- Business interruption
- Financial losses and costs
- Regulatory penalties / loss of banking licence
- Legal liabilities (legal costs)
- Loss of reputation
- Loss of customers / deposit
- Injury to staff and environmental damage



The Principles for the Sound Management of Operational Risk (Basel Committee, 2003)





The Operational Risk Universe

Loss event Type: the possible types of events can be grouped into 7 categories (according to Basel Committee)



What are the Company's Top Risks

Discussion questions

- What are the Company's Top Risks? How big are they? How often are they likely occur? How/When is this list updated?
- What is Management doing about each of the Top Risks it faces?
- What size operating or cash loss has management and the board agreed is tolerable?
- How do you measure the success of risk management activities?





Questions&Answers

Driver (4W + 1H)

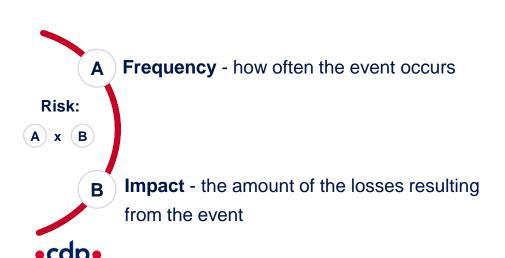


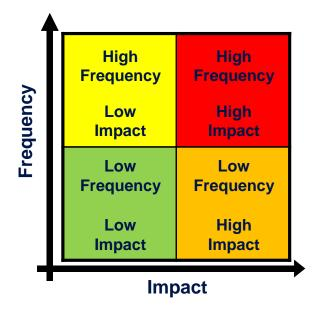


Classification of Operational Risk

Operational risk can be classified according to the following factors

- The nature of the loss: internally inflicted or externally inflicted
- The impact of the loss: direct losses or indirect losses
- Risk Factor (causes)
- The magnitude (or severity) of loss and frequency of loss.







Real-world examples of major risk events



It is not the strongest of the species that survives, nor the most intelligent, but rather the one most adaptable to change

Charles Darwin

Major Losses raise importance of incident management

A study of major risk events

 Many crisis are due to events of operational risk



- Space Shuttle Challenger disaster, 1986
- Salomon Brothers treasury bond scandal, 1991-92
- Orange County bankruptcy, 1994
- Mexico earthquake, 1995
- Barings Bank bankruptcy, 1995
- Sumitomo trading fraud, 1996
- Long-Term Capital Management collapse, 1990
- 9/11 Terrorist attacks, 2001
- Enron/Andersen scandal, 2001

- Space shuttle Columbia disaster, 2003
- Hurricane Katrina, 2005
- Real Estate Bubble bursts, 2007
- Lehman Brothers bankruptcy, 2008
- Bernard Madoff investment fraud, 2008
- Haiti and Chile earthquake, 2010
- Deepwater Horizon Accident, 2010
- Volcano eruption in Iceland, 2010
- Japan earthquake and tsunami, 2011



Major Losses raise importance of incident management

BARINGS PLC – 1995, USD 1.3 Bln – unauthorized trading by Nick Leeson

Nick Leeson (the man who destroyed a bank):

<< I knew I'd still lost millions of pounds, but I didn't know how many. I was too frightened to find out—the numbers scared me to death. . . . I'd gone in trying to reduce the position and ended up buying another 4,000 contracts. . . . Traders looked at me and knew I'd done an amazing volume of trade; they marvelled at the sheer amount of business I'd got through.



They wondered whether I was dealing for myself or for clients, and whether I'd hedged, protected my position. But they knew - as the whole of Asia did - that I'd built up an exposure to over £11 billion worth of Japanese shares. They were doing their sums and they reckoned I was well long: it was hard to conceal it when you stand for over 40 percent of the Singapore market. The rest of the market had smelled what Barings back in London were completely ignoring: that I was in so deep there was no way out>>.





Operational Risk Management Framework in CDP



Risk comes from not knowing what you're doing

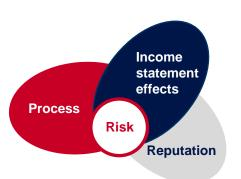
Warren Buffett

Identification and assessment of the operational risk in CDP

Operational Risk Management Framework in CDP

In CDP Operational Risk Management identifies and assesses the operational risks in all processes of the company

1) It is important to verify the impact



2) We have to implement an Action Plan



3) The identification of operational risks includes:

LOSS DATA COLLECTION

• RIS

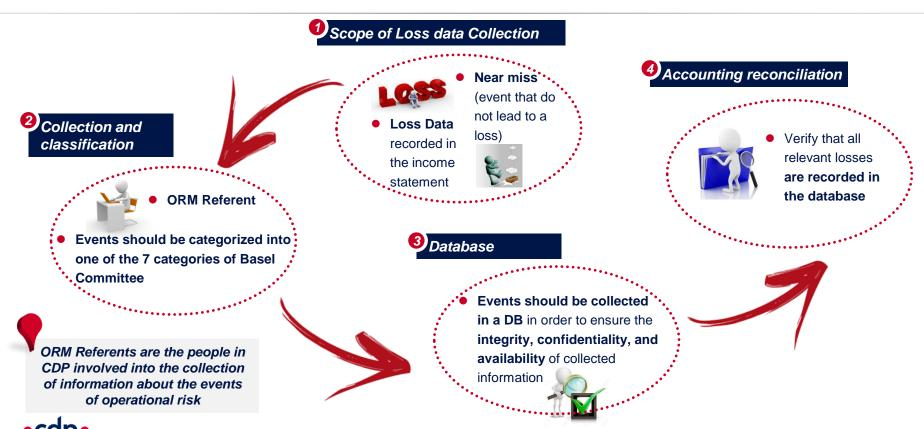
TOOLS

- RISK SELF ASSESSMENT
 - ✓ Risk mapping
 - Risk and Control assessment



Loss Data Collection in CDP

Internal loss data is crucial for tying a Company's risk estimates to its actual loss experience



Risk Self Assessment in CDP

Risk mapping



Identification of the operational risk in all processes



Process Model		Loss Event Type		
l level	II level	Internal Fraud	External Fraud	ICT failure
Operational Process	Credit	~		✓
	Lending	~	~	✓
	Finance		~	
	ICT			~



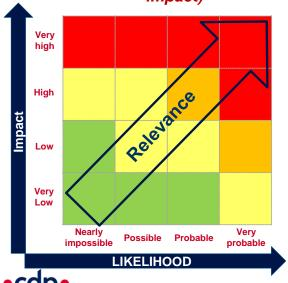
Risk Self Assessment in CDP

Risk and Control assessment

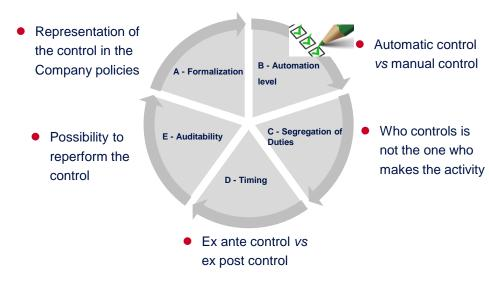
2 Risk and Control assessment

Evaluation of the exposure to Risk in the Heat Map

(combination between the probability and impact)



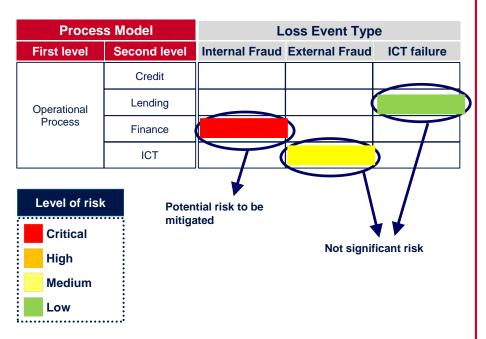
Assessment of controls' adequacy



Risk Self Assessment in CDP

Actors and Goals of RSA

Identification of the mitigant



Roles and responsibilities

Business:

- Identifying and managing risk

Risk Management:

- Ensure that the Risk Self Assessment reflects the risk profile of the business
- Making sure the RSA is updated by the process owners in case of changes in the processes

Regulators, Internal Audit and Control:

 Periodically review and test to validate the results of RSA



How can we make this?

Main steps

• The first step of operational risk management is related to do a list of possible events that are considered under this category of risks.

• It's important to develop a common language that is shared - at every level of a Company -, in order

to avoid overlap with other types of risk or misunderstanding.

- According to definition of Basel Committee, risk factor can be divided into 4 cluster:
 - internal process risk
 - people risk
 - systems risk
 - external risk





A practical application of operational risk assessment

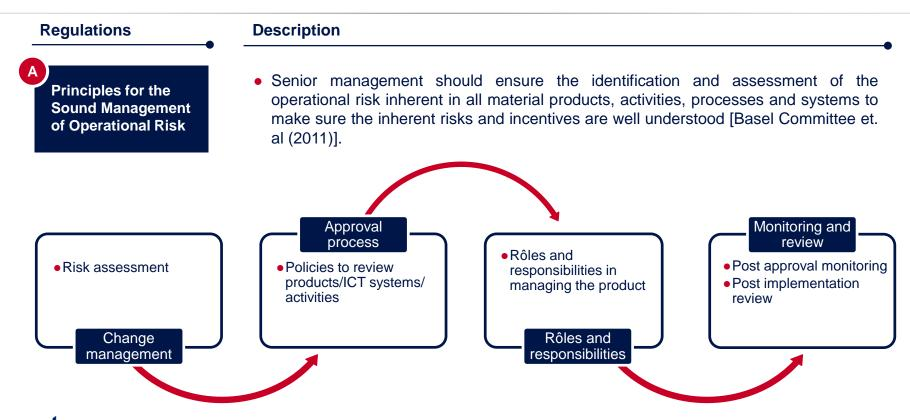


People asking questions lost in confusion.
Well I tell them there's no problem.
Only solutions.

J. Lennon, 'Watching the wheels' (Double Fantasy, 1980)

New product

Definition (1/2)

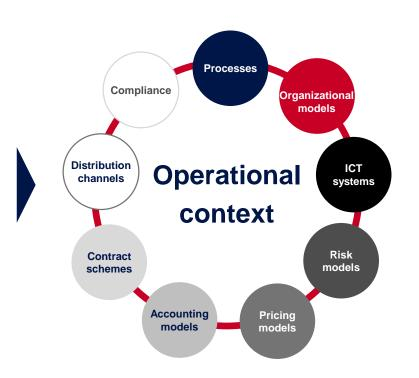




New product

Definition (2/2)

 A product is new when the current operational context of a company (e.g., pricing models, ICT systems, and organizational models) does not allow it to develop, distribute, manage, and control it.







Introduction

AHP

The Analytic Hierarchy Process*
 (AHP) is a theory of
 measurement through pairwise comparisons which relies on the judgements of experts to derive priority scales. It allows to study the following events:



kind of objective reality outside the individual conducting the measurement

Psychological

 subjective ideas and beliefs of the individual about himself or herself and the world of experience

AHP is a **decision-making framework** for the multi-criteria analysis, indeed, it considers - at the same time - both **qualitative and quantitative factors**

The AHP provides many criteria and sub-criteria used to rank the alternatives of a decision (in our case, the operational risk events).

^{*} Model developed by the mathematician Thomas L. Saaty (1926-2017) during the 1970s.



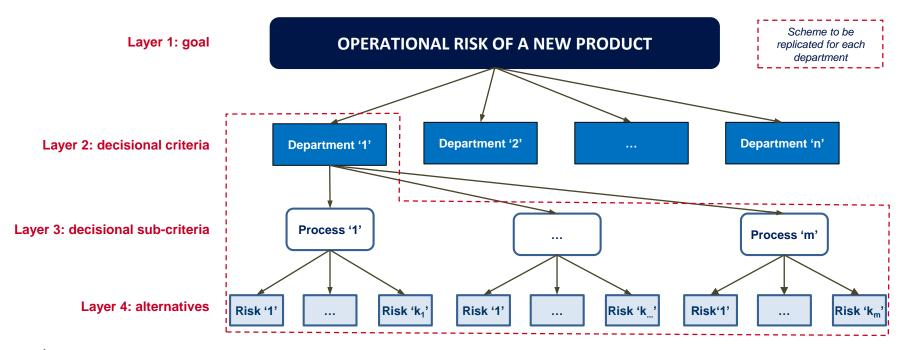
Pros

	PROS	DESCRIPTION	
A	Synthesis of subjective ideas/beliefs in an objective reality	Coherent quantification of qualitative judgments	
В	Coherent assessment in absence of historical losses	Possibility to analyze a product whose operation is unknown	
C	Less time needed to solve conflicts among process owners	Providing techniques to weigh judgements of different experts on the same scope	
D	Increase in the detail of the analysis	The output of the model is a rich set of information	
E	Reduction of the cognitive biases	Possibility to quantify process owner's cognitive biases by means of simple calculations	



Hierarchy

• AHP provides the representation of a problem through a multi-layer hierarchy





Semantic scale

- A cluster is a set of elements related to the same upper-layer element of the hierarchy
- The items of a cluster are pairwise compared by means of a semantic scale

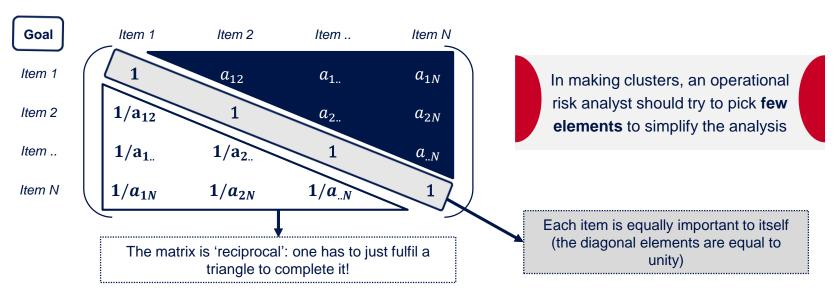
Intensity of importance Definition on an absolute scale		Explanation	
1	Equal importance	Two activities contribute equally to the objective	
3	Moderate importance of one over another	Experience and judgment slightly favour one activity over another	
5 Essential or strong importance of one over another		Experience and judgment strongly favour one activity over another	
7 Very strong importance of one over another		An activity is favoured very strongly over another; its dominance demonstrated in practice	
9 Extreme importance of one over another		The evidence favouring one activity over another is of the highest possible order of affirmation	
2, 4, 6, 8 Intermediate values between the two adjacent judgements		When compromise is needed	



Pairwise comparison matrices

• The judgments of the experts are collected into a square matrix

GENERIC PAIRWISE COMPARISON MATRIX WITH 'N' ITEMS





Risk ranking

• For each matrix, one can calculate the 'n' eigenvalues (where n is the dimension of the square) by means of the following equation

$$det(A - \lambda I_n) = 0$$

dove

det = determinant of the matrix $(A - \lambda I_n)$

A = pairwise comparison matrix

 λ = eigenvalues

 I_n = identity matrix of dimension 'n'

- Given the **maximum eigenvalue**, we calculate its **normalized eigenvector**, which provides 'n' **priorities** (%) that constitute the relative weight of an item in a cluster (so called 'Local Scale')
- To rank the items of a given layer in a decreasing order of relevance, we weigh their priorities with those of the upper layer items to which the former are linked (so called 'Global Scale')





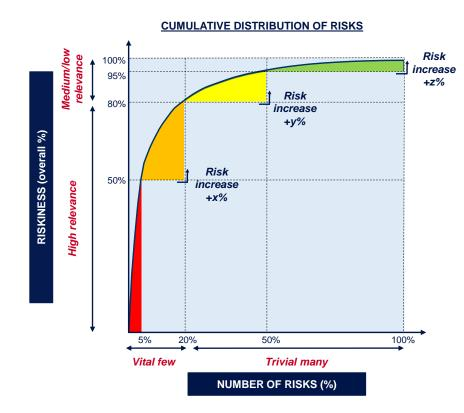


80/20 rule

Pareto distribution



From the CDF of risks (listed in a decreasing order of relevance), we can deduce the relative contribution of each risk class to the overall exposure arising from the new product





15/06/2017

^{*} This rule has been introduced by V. Pareto (1848-1923) and later theorized by M. Juran (1904-2008).

80/20 rule

Risk rating

By means of appropriate cutoffs on the cumulative distribution function of risks we can define risk rating classes

High relevance risks

Medium/low relevance risks

•Although they only constitute the 20% of total risks, their relative contribution to the overall risk of the product is approximately equal to the 80%

•About 80% of total risks, they contribute in a residual manner (\approx 20%) to the overall risk of the product

		Risk rating	Relative contribution to risk	No. of risks
	High	Critical	≅50%	≅5%
evance		High	≅30%	≅15%
		Medium	≅15%	≅30%
Polo	Medium/low			
ᆫ		Low	≅5%	≅50%





Annex 'AHP real-world applications'

Annex

AHP real-world applications



Inter-American Development Bank

The Inter-American Development Bank made up internal workforce selection teams, using AHP to support decision-making. These selections concerned, for instance, the choice of the best system for automating both the investment activities and the accounting reconciliation process

Source: Forman, E., & Selly, M. A. (2001). Decision by objectives (How to convince others that you are right). Washington DC: World Scientific.



Nuclear Regulatory Commission

The government agency used AHP to simplify the decision-making process (involving 35 people) on the optimal allocation of an IT projects portfolio (greater than \$ 100mln)

Source: Saaty, T. (2008). Decision making with the analytic hierarchy process. International journal of services sciences, 83-98.



Department of Defense (USA)

The american Department of Defense developed a AHP model to help decisions for the project 'Base Realignment and Closure' aimed at enhancing the placement of military installations at the end of the Cold War

Source: McMillan, C., "The Tough Job Someone Has To Do," Defense, pp. 16-23, May/June 1991.



Annex

AHP real-world applications



British Airways

During 1998, the british airline company used AHP to select the best ICT system to handle cargo operations

Source: Roper-Lowe, G., & Sharp, J. (1990). The analytic hierarchy process and its application to an information technology decision. Journal of the Operational Research Society, 49-59.



United States presidential election, 1992

Saaty made an analysis based on AHP to guess the candidate who would win the 1992's United States presidential election (Clinton-Bush-Perot), besides, he also came close to the the effective percentages of preference

Source: Saaty, T. (2005). Making and validating complex decisions with the AHP/ANP. Journal of Systems Science and Systems Engineering, 14(1), 1-36.




Superbowl 1996

Saaty and one of his PhD student, by means of the AHP, guessed which teams would have joined the *Superbowl* (namely, Pittsburgh e Dallas) and which would have win (namely Dallas, with regret of the same Saaty, Pittsburgh fan)

Source: Saaty, T. (2008). Decision making with the analytic hierarchy process. International journal of services sciences, 83-98.





References:

Andrea Giacchero

andrea.giacchero@cdp.it

Jacopo Moretti

jacopo.moretti@cdp.it

